SENZAFINE

R&D POLIFORM (1997)



DESCRIPTION

The innovative walk-in closet created for orderly storage. A way to discover the exceptional variety of looks and functions within the Poliform range.

SENZAFINE

R&D POLIFORM (1997)




Poliform

SENZAFINE

R&D POLIFORM (1997)

DIMENSIONS

senzafine wardrobes and walk-in closet



Size calculation with side thickness 25 - 1"

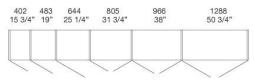
To obtain the total width, add to the sum of the columns mm 25 - 1" for the lateral side.

Walk-in closet size calculation with side thickness 35 - 1 1/2"

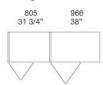
To obtain the total width, add to the sum of the columns mm 35 - $1\,1/2"$ for the lateral side and mm 10 - 1/2" for any other side panel.

MODULARITY





folding door



sliding door

805	966	1288		
31 3/4"	38"	50 3/4"		

coplanar door

805 31 3/4	,,	966 38"		1288 50 3/4"			

Poliform